Table 1-Total New Enrollment in Educator Preparation Programs 2017-18

	New Enrollment in Educator Preparation Pr	Total by					
2017-18	Program	CSU	UC	Privates	LEAs+	Program	Percent
Preliminary Teaching	Multiple Subject Teaching Credential	2,853	368	4,181	207	7,609	42%
	Single Subject Teaching Credential	2,590	436	3,065	141	6,232	35%
	Education Specialist Instruction Credential	1,394	37	2,525	403	4,359	22%
	Preliminary Teaching Sub-total	6,837	841	9,771	751	18,200	
Induction	Teacher Induction	175	23	312	12,674	13,184	
	Teacher Induction Sub-total	175	23	312	12,674	13,184	
	Added Authorization in Special Education	127	4	277	328	736	
	Agriculture Specialist Instruction Credential	58	7	0	0	65	
	Bilingual Authorization	353	122	46	16	537	
Specialist Teaching	California Teachers of English Learners (CTEL)	4	254	955	0	1,213	
Specialist Teaching	Early Childhood Education Specialist Credential	19	0	0	0	19	
	Mathematics Instructional Added Authorization	0	0	19	0	19	
	Reading and Literacy Added Authorization	103	18	72	0	193	
	Reading and Literacy Leadership Specialist Credential	85	0	2	0	87	
	749	405	1,371	344	2,869		
	Adult Education Teaching Credential	0	19	76	225	320	
Designated Subjects	Career Technical Education Teaching Credential	3	182	6	1,712	1,903	
Designated Subjects	Special Subjects Teaching Credential	0	7	0	23	30	
	Supervision and Coordination Credential	0	0	0	17	17	
	Designated Subjects Sub-total	3	208	82	1977	2,270	
Administrative	Preliminary Credential	735	81	913	593	2,322	
Services	Clear Induction	130	166	220	1,152	1,668	
	865	247	1,133	1.745	3,990		
	Clinical or Rehabilitative Services Credential	22	0	0	-	22	
Other Services	Pupil Personnel Services Credential	858	130	2,381	-	3,369	
	School Nurse Services Credential	178	0	7	-	185	
	Speech-Language Pathology Services Credential	321	0	142	-	463	
	Teacher Librarian Services Credential	16	0	44	-	60	
	Other Services Sub-total	1,395	130	2,574	0	4,099	
	Grand Totals	10,024	1,854	15,243	17,491	44,612	

All data is self-report data submitted through the Accreditation Data System (ADS) during its 2017-18 pilot year.

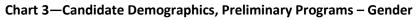
Table 2a—Undergraduate or Post Graduate Preliminary Teacher Preparation Programs

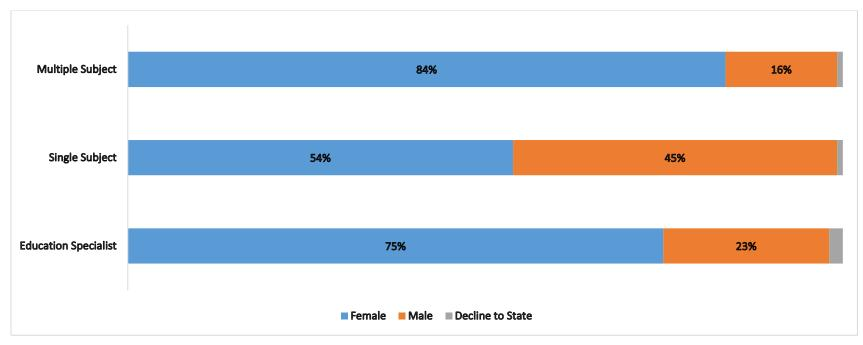
	Total Programs Offered, by Undergraduate and Postgraduate Route							
	CS	5U	L	UC Private/I		dependent	LEA	
	Under- graduate	Post- graduate	Under- graduate	Post- graduate	Under- graduate	Post- graduate	Post- graduate	
Multiple Subject	3	23	0	8	15	48	10	
Single Subject	1	22	3	8	10	46	10	
Education Specialist	4	22	0	4	6	30	14	

Table 2b-Programs by Type of Clinical Practice Model, by Segment

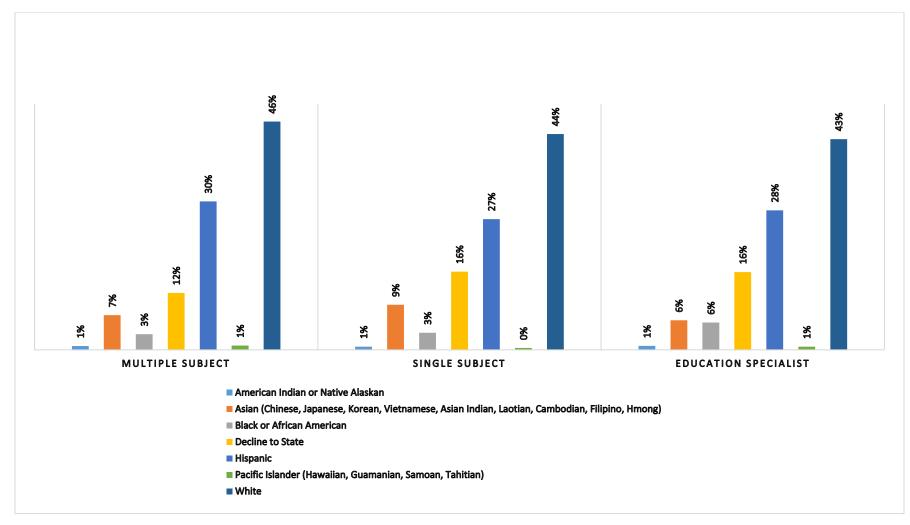
Total Number of Preliminary Teaching Programs, by Segment, by Credential Type, 2017-18								
		CSU	UC	Private/ Independent	Total			
	Student Teaching	17	7	44	68			
	Co-teaching	4	1	0	5			
Multiple	Residency	3	1	3	7			
Subject	N/A	3	0	2	5			
	Private School	0	0	3	3			
	Intern	15	1	26	42			
Single Subject	Student Teaching	16	7	43	66			
	Co-teaching	4	1	0	5			
	Residency	3	1	4	8			
	N/A	3	0	2	5			
	Private School	0	0	3	3			
	Intern	16	2	25	43			
	Student Teaching	17	3	25	45			
	Co-teaching	4	0	0	4			
Education Specialist	Residency	1	0	2	3			
	N/A	2	0	2	4			
	Private School	0	0	0	0			
	Intern	17	1	25	43			

Note: This table does not include LEA data since all LEA programs are only offered through an Intern model









Admission Requirements

Table 5a-Required Minimum GPA for Admission and Mean GPA for Enrolled Candidates

	Institutions Sponsoring Programs	Institutions that have an Established Minimum GPA	Mean Minimum GPA	Mean GPA of 2017-18 Cohort	
CSU	23	23	2.72	3.03	
UC	9	8	2.93	2.89	
Private/Independent	54	41	2.90	2.85	

Table 5b-Institutions that Require Candidates to Satisfy Basic Skills Requirements at Admission

	Yes-Basic Skills are Required at Admission				
	CSU	UC	Private/ Independent LEA		Total
Multiple Subject	23	8	48	10	89
Single Subject	22	8	46	10	86
Education Specialist	22	4	30	14	70

Table 5c-Institutions that Require Candidates to Satisfy Subject Matter Requirements at Admission

	Yes-Subject Matter is Required at Admission				
	CSU	UC	Private/ Independent	-	
Multiple Subject	23	8	48	10	89
Single Subject	22	8	46	10	86
Education Specialist	22	4	29	14	69

Although the table shows that almost all institutions require candidates to satisfy subject matter at admission, a number of institutions report that for the Private school cohort and for the online programs, subject matter is <u>not required to be met at admission</u>.



