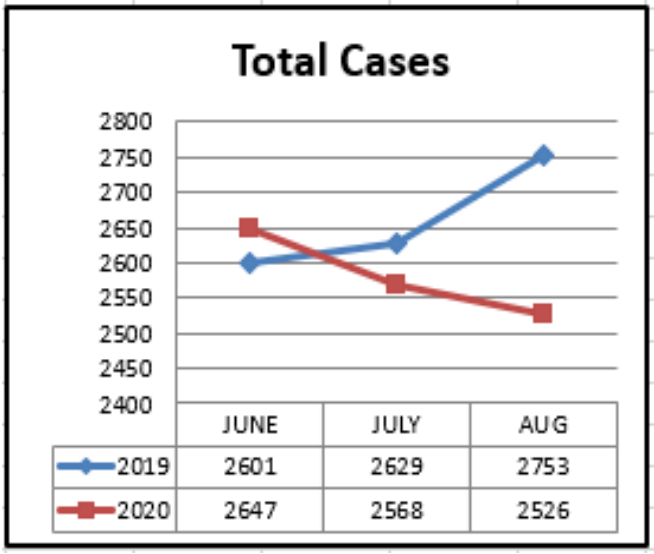
Total Cases
2800
2750
2700
2650
2600
2550
2500
2450
2400
JUNE JULY AUG
2019 2601 2629 2753
2020 2647 2568 2526

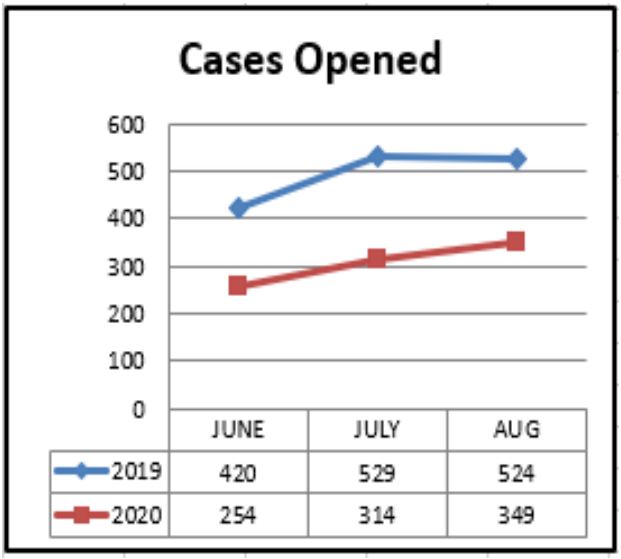
Cases Opened
600
500
400
300
200
100
0
JUNE JULY AUG
2019 420 529 524
2020 254 314 349

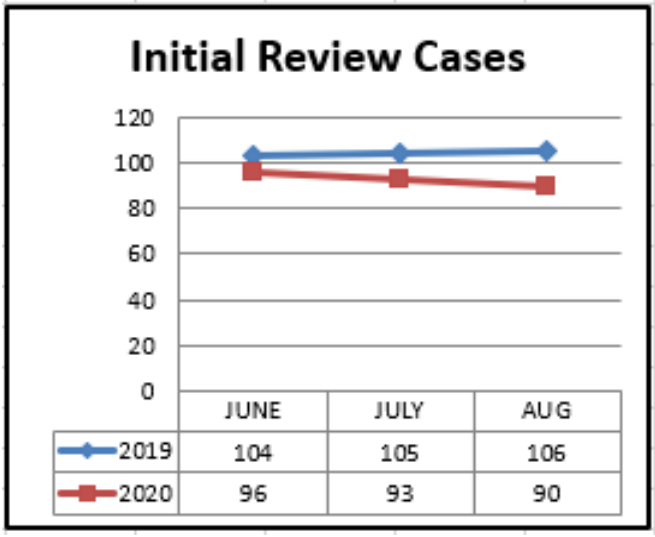
Initial Review Cases
120
100
80
60
40
20
0
JUNE JULY AUG
2019 104 105 106
2020 96 93 90

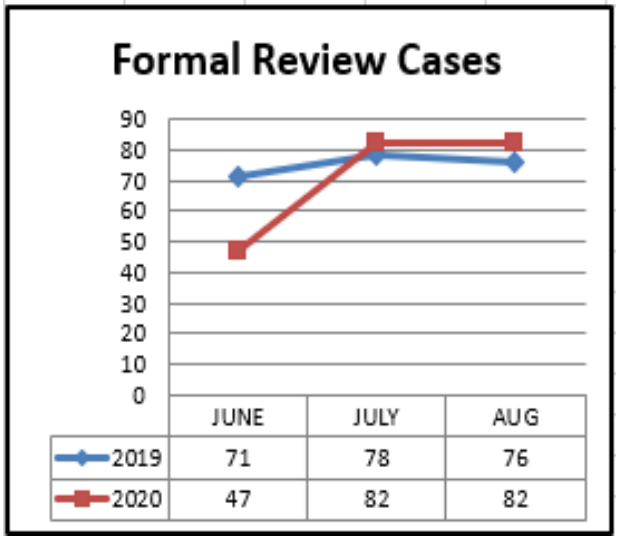
Formal Review Cases
90
80
70
60
50
40
30
20
10
0
JUNE JULY AUG
2019 71 78 76
2020 47 82 82

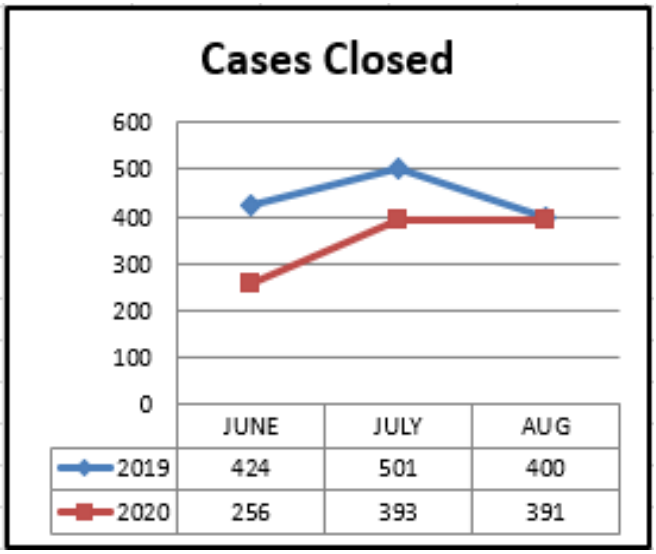
Cases Closed
600
500
400
300
200
100
0
JUNE JULY AUG
2019 424 501 400
2020 256 393 391

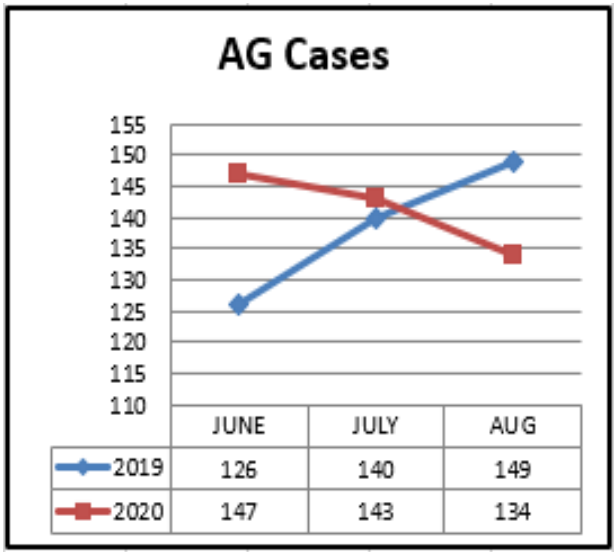
AG Cases
155
150
145
140
135
130
125
120
115
110
JUNE JULY AUG
2019 126 140 149
2020 147 143 134